

27-Oct-2016

Radian Group, Inc. (RDN)

Q3 2016 Earnings Call

CORPORATE PARTICIPANTS

Emily Riley

SVP-Corporate Communications & Investor Relations, Radian Group, Inc.

Sanford A. Ibrahim

Chief Executive Officer & Director, Radian Group, Inc.

J. Franklin Hall

Chief Financial Officer & Executive Vice President, Radian Group, Inc.

Teresa Bryce Bazemore

President, Radian Guaranty Inc., Radian Group, Inc.

Derek V. Brummer

Chief Risk Officer & Executive Vice President, Radian Group, Inc.

OTHER PARTICIPANTS

Eric Beardsley

Analyst, Goldman Sachs & Co.

Douglas Harter

Analyst, Credit Suisse Securities (USA) LLC (Broker)

Mark C. DeVries

Analyst, Barclays Capital, Inc.

Bose George

Analyst, Keefe, Bruyette & Woods, Inc.

Phil M. Stefano

Analyst, Deutsche Bank Securities, Inc.

Vic Agrawal

Analyst, Wells Fargo Securities LLC

Chris Gamaitoni

Analyst, Autonomous Research US LP

Geoffrey Murray Dunn

Analyst, Dowling & Partners Securities LLC

Jack Micenko

Analyst, Susquehanna Financial Group LLLP

Mihir Sudhir Bhatia

Analyst, Merrill Lynch, Pierce, Fenner & Smith, Inc.

Mackenzie Aron

Analyst, Zelman & Associates

MANAGEMENT DISCUSSION SECTION

Operator: Ladies and gentlemen, thank you for standing by, and welcome to the Radian's Third Quarter 2016 Earnings Call. At this time, all lines are in a listen-only mode. Later we will conduct a question-and-answer session; instructions will be given to you at that time. [Operator Instructions] And as a reminder, today's conference call is being recorded.

I would now like to turn the conference over to, Emily Riley, Senior Vice President of Investor Relations and Corporate Communications. Please go ahead.

Emily Riley

SVP-Corporate Communications & Investor Relations, Radian Group, Inc.

Thank you, and welcome to Radian's third quarter 2016 conference call. Our press release, which contains Radian's financial results for the quarter, was issued earlier this morning and is posted to the Investors section of our website at www.radian.biz. This press release includes certain non-GAAP measures, which will be discussed during today's call. A complete description of these measures and their reconciliation to GAAP may be found in press release Exhibits F and G and on the Investors section of our website.

During today's call, you will hear from S.A. Ibrahim, Radian's Chief Executive Officer, and Frank Hall, Chief Financial Officer. Also on hand for the Q&A portion of the call are Teresa Bryce Bazemore, President of Radian Guaranty; Derek Brummer, Executive Vice President and Chief Risk Officer of Radian Group; and Cathy Jackson, Corporate Controller.

Before we begin, I would like to remind you that comments made during this call will include forward-looking statements. These statements are based on current expectations, estimates, projections, and assumptions that are subject to risks and uncertainties, which may cause actual results to differ materially.

For a discussion of these risks, please review the cautionary statements regarding forward-looking statements included in our earnings release, and the risk factors included in our 2015 Form 10-K and subsequent reports filed with the SEC. These are also available on our website.

Now, I would like to turn the call over to S.A.

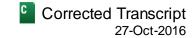
Sanford A. Ibrahim

Chief Executive Officer & Director, Radian Group, Inc.

Thank you, Emily. Thank you, all, for joining us and for your interest in Radian. Before we discuss our third quarter results and the trends impacting our businesses, I'd like to highlight a notable accomplishment for our company.

I'm pleased to report that we wrote \$15.7 billion of new mortgage insurance business in this quarter and set a company record for the highest volume of flow MI in our company's nearly 40-year history. I'd like to thank our customers for their continued support and loyalty, as well as congratulate our entire team for our success in achieving this milestone for our company. The high-quality business written in the third quarter is expected to generate attractive returns and extend our future earnings momentum. In addition to strengthening our MI

Q3 2016 Earnings Call



franchise, this business creates the foundation from which we are able to develop new growth opportunities outside traditional mortgage insurance.

These growth opportunities leverage our core expertise in credit risk management, our unique insights into mortgage and real estate trends, and our extensive customer relationships. This is the result of our Clayton-Radian combination and is an important differentiator for us among our MI peers. We'll talk more about the opportunities we are seeking outside of our traditional businesses shortly.

Turning to the quarter's results. Earlier today we reported net income for the third quarter of 2016 of \$83 million or \$0.37 per diluted share. Adjusted pre-tax operating income was \$140 million for the third quarter of 2016. And adjusted diluted net operating income per share was \$0.41. Importantly, book value per share grew for the fifth consecutive quarter to \$13.47, an increase of 14% over last year.

And now turning to the Mortgage Insurance segment. We continue to improve the quality of our large mortgage insurance in-force book which drives future earnings for Radian. As I mentioned earlier, we wrote \$15.7 billion in new mortgage insurance business in the third quarter, an increase of 40% compared to the \$11.2 billion written in the third quarter of last year. And we set a record in the quarter for highest volume of flow MI. This record volume adds to our existing post-downturn in-force book which is among the largest in our industry.

The size of the MI market expanded again in the third quarter with an estimated total of approximately \$75 billion to \$80 billion. Based on this market growth, our record third quarter volume and our significant new business pipeline, we now expect NIW in 2016 to exceed \$48 billion, a significant increase over the \$41 billion written last year.

We remain focused on writing as much high-quality new business as possible while maintaining a well-balanced portfolio mix that we expect to generate a mid-teen leverage return on required capital. We grew our mortgage insurance in-force by 4% over the third quarter of last year, and we continue to expect our in-force book to grow and enhance our strong foundation for future earnings. Radian's success in writing a large share of high-quality and profitable new business after 2008 has helped to improve the composition of our mortgage insurance portfolio and has served as a differentiator within our industry among legacy peers.

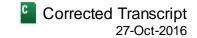
For the third quarter, our total primary mortgage insurance risk in force consisted of 87% of business written after 2008 or 79% excluding HARP volume. You may find these details on webcast slide 10.

Slides 11 and 12 compare the loan characteristics of Radian's existing risk in force as of the year-end 2003, 2007 and 2011 with risk in force at the end of the third quarter of 2016. These comparisons are important given that our risk in force composition reflects the environment in which the loan was underwritten. The high-quality loans written during more than seven years following the downturn reflect a much tighter credit environment and more stringent underwriting requirements as compared to the relatively weaker credit environment and underwriting standards experienced pre-downturn.

Turning to opportunities in the market for new volume, as I mentioned earlier, industry sources have again increased their market projections for 2016 and are now expecting mortgage originations of up to \$2 trillion.

In 2017, while the mortgage market is expected to be smaller than it was in 2016, economists are now predicting the largest purchase origination market in 10 years with purchase originations projected to exceed \$1 trillion. This is good news for our industry given that private mortgage insurance is 3 times to 4 times more likely to be used for

Q3 2016 Earnings Call



purchases than for refinancing. Based on this growth in home purchase activity but expected decline in overall mortgage origination volume, we are expecting a modestly smaller total MI market in 2017 compared to 2016.

Turning to business opportunities beyond traditional MI, we continue to focus on ways to leverage our core expertise in credit risk management to write more business and strengthen our MI franchise.

In September, we chose to participate in a new Freddie Mac credit risk transfer pilot program which is designed to provide additional coverage beyond traditional levels and to transfer risk to the MI companies.

Earlier this month, we agreed to participate in a similar program with Fannie Mae. Our current commitment under these pilot programs will result in premiums and required capital that are immaterial. Importantly though, we are confident that the combined risk analytics and business intelligence gleaned from our Radian and Clayton combination helps us as we seek to take advantage of new opportunities and expand our business beyond traditional mortgage insurance.

That said, these programs do not represent the loan level front-end deep cover MI that our industry has been advocating for, that is currently being considered by the FHFA. Our trade association, USMI, recently responded to the FHFA's request or input on front-end credit risk transfer which we feel would strongly complement the programs already available in the market today. These loan level front-end programs offer substantial benefits for tax payers, lenders, and home buyers.

Turning to the credit environment; Radian's total number of primary delinquent loans declined again with a year-over-year decrease of 18% as you can see on slide 17. And our primary default rate fell to 3.3%.

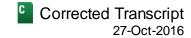
Turning to our mortgage and real estate services segment, we reported third quarter 2016 total revenues of \$44 million, which is an increase both over last quarter and over the same quarter last year. Overall, the segment had a strong quarter with solid activity in single-family rental and increased volume and margins in loan review and due diligence services. What's most important to remember is that the Services segment adds a diversified source of fee-based revenue for Radian. And the Clayton family of companies broadens our participation in the residential mortgage value chain with services that complement our MI business.

We continue to see progress in our cross-sell initiatives for Radian and Clayton. Cross-sell revenues totaled \$2 million in the third quarter and represented a significant increase over last quarter and last year. Importantly, at this week's Mortgage Bankers Association Annual Conference, a record 1,400 guests attended that Radian-Clayton receptions and many customers personally expressed their appreciation and regard for our sales and service team. Customers continue to view our Clayton offerings as a positive differentiator, and in some cases, add their reason to begin using Radian as their MI provider.

And finally, turning to the recent M&A activity and broader industry landscape, we believe the new interest in our mortgage insurance industry in recent months validates that strength and opportunities that we've already seen in the MI model and the prospects for our future. And while there are no recent updates on the progress of housing reform legislation, there is an increasing focus on the future of the GSEs and on reducing tax payer risk through credit risk transfer programs. Several members of Congress continue to emphasize this approach. This month the period closed for comment on the FHFA's request for information on various credit risk transfer structures.

Our industry has received significant support in particular for our ability to provide loan level deeper covers, which would increase coverage to 50% of our loans value versus the standard coverage today of approximately one-third. The Mortgage Bankers Association, Urban Institute, National Association of Home Builders, Community

Q3 2016 Earnings Call



Mortgage Lenders of America, Credit Union National Associations and The Housing Policy Council all support loan level deeper cover. We look forward to hearing more about the FHFA's analysis of next steps.

Now, I would like to turn the call over to Frank for details of our financial position.

J. Franklin Hall

Chief Financial Officer & Executive Vice President, Radian Group, Inc.

Thank you S.A., and good morning. Before I begin let me first reiterate S.A.'s comments that we have had a great quarter, and I look forward to sharing some of the details that support our continued optimism for our business.

Secondly, let me draw your attention to press release Exhibit D, which was added in the second quarter and is intended to provide further visibility into certain items impacting our premiums earned and other operating expenses. This quarter for other operating expense detail, Schedule D presents the total expense for a particular line item, not just the variable component as we presented in the prior quarter.

So let's begin our discussion with the key drivers of our revenue. New insurance written was \$15.7 billion during the quarter, compared to \$12.9 billion last quarter and \$11.2 billion in the third quarter of 2015. As S.A. mentioned, our third quarter was a company record for flow NIW and the new business we are writing today has excellent credit characteristics. For example, more than 64% of NIW in the third quarter consisted of loans with FICO scores greater than or equal to 740 and only 5% with FICO scores below 680. As S.A. also mentioned, we expect our level of this high quality new insurance written for the full year to exceed \$48 billion.

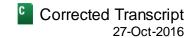
Direct single premium business represented 27% of our total NIW in the third quarter, which was essentially flat to the second quarter. Our retained single premium exposure this quarter was 17%, net of the insurance seeded with our singles-only quota share reinsurance transaction. Refinancings increased to 22% of volume this quarter, compared to 18% last quarter, and were up from 13% a year ago. Due in large parts to the increase in refinancing this quarter, our 12-month persistency decreased from 79.9% in the second quarter of 2016 to 78.4% in the third quarter of 2016 as noted on Exhibit L.

With respect to how persistency is currently trending, our annualized three-month persistency decreased from 78% in the second quarter of 2016 to 75.3% in the third quarter of 2016. Our long-term normalized persistency expectation of the low 80s% remains unchanged, but given the recent refinance activities due to continued low interest rates, we may not see that level return for several periods. Primary insurance in force increased to \$181.2 billion during the quarter, a 4% increase over the same period last year.

Net earned premiums for the quarter increased to \$238.1 million in the third quarter of 2016 from \$229.1 million in the second quarter of 2016. This increase was the result of three factors: the accelerated recognition of unearned premiums on single premium policy cancellations of \$3.6 million, approximately \$1 million in related profit commissions under the single premium QSR and our growth in insurance in force. It is also noteworthy to mention that net premiums written for the third quarter were \$241 million, compared to \$232 million in the second quarter of 2016.

Investment income remained relatively flat in the quarter and was impacted only slightly for actions we took for the anticipated use of the \$211 million in cash needed to redeem the 2017 senior notes. Total services revenue for our Mortgage and Real Estate Services segment was up over comparable quarters at approximately \$44 million for the third quarter 2016, as compared to \$39 million in the second quarter of 2016 and \$43 million in the third quarter of last year.

Q3 2016 Earnings Call



As we've mentioned previously, and as you can see on slide 20, we expect fluctuations in revenues in this business as the transactional and seasonal nature of these businesses contributes to greater volatility and revenue, though we have begun to see an increase in volume for the single family rental securitization market that positively impacted our real estate valuation and component services business. In addition, we experienced encouraging revenue growth from loan review and due diligence activity, as well as, margin improvement in this business.

Moving now to our loss provision and credit quality. We remain optimistic about the trends we're seeing in our credit quality. As such, it is important to note that our primary risk in force consist of only 13% legacy business originated before 2009 and that those vintages are contributing positively to earnings as you can see on slide 13. This portfolio composition is unique and it can skew overall performance metrics where a legacy versus non-legacy analysis may be more informative. For example, we continue to see the majority of our new defaults coming from our legacy portfolio, which represented 73% of the new defaults in the third quarter.

While total new defaults declines 2% year-over-year, new defaults from our legacy book fell13%. It is important to note that only 14.5% of defaults in our total portfolio are from loans written after 2008. And as these newer books of business written after 2008 are beginning to reach peak default years, we are seeing an expected increase in default activity from those books, though at very low loss levels as you can see on slide 14.

We continue to see improvement in credit trends in fundamentals in our overall portfolio. For example, our cure rate has continued to improve on a year-over-year basis. For the third quarter of 2016, our cure rate was 16.7%. So far this year we have seen the highest sheer rates in the past seven years. This included a 6.1% cure rate on our defaulted loans that are more than 12 payments past due; the second quarter since the downturn that this rate has exceeded 6%. This also included a post-crisis high of 2.3% cure rate on pending claims, which represents claims submitted that were subsequently withdrawn.

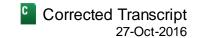
And our default rate fell to just 3.3% in the third quarter, which represented a decline of 20% year-over-year. Given this continuation of positive trends observed during the quarter, our estimated default to claim rate on new defaults was reduced to 12%, as compared to 12.5% in the prior quarter. As our legacy portfolio continues to shrink, changes to our default to claim rate apply to a smaller and smaller universe, thus driving a relatively small dollar change when these assumption changes are made. During the quarter, several other small assumption changes were also made that largely offset the approximate \$6 million positive development attributed to the default to claim rate change.

On slide 15, you'll find the breakdown of the components of our loss provision. This separates the impact of losses on default notices received in the current quarter from the impact of reserve development on default notices received in prior periods. Generally, the impact to the provision from current quarter defaults is driven by new defaults as disclosed in our rollforward, multiplied both by our estimated default to claim roll rate for new defaults and by our expected average claim paid. Claims paid for the full year 2016 are still expected to decline significantly from recent years to approximately \$375 million.

Overall, the performance of our portfolio remains very good with positive trends continuing, further evidence of the strong credit profile of both post-crisis business, as well as, greater predictability around the legacy portfolio.

Now turning to expenses. Our reported other operating expenses for the quarter were \$64.9 million, as compared to \$65.7 million in the second quarter of 2016 and \$65.1 million in the third quarter of 2015. Other operating expenses in the third quarter on a comparative basis to prior quarters were impacted by items that are detailed on Exhibit D. Incentive compensation expenses were \$12.8 million this quarter, down from \$14.2 million in the

Q3 2016 Earnings Call



second quarter of 2016. These expenses as presented on Exhibit D represents total expenses associated with both, our short and long-term incentive programs, but do not include direct volume-related incentives such as commissions.

And set of compensation can be volatile from quarter-to-quarter. For short-term incentives; management makes periodic accrual adjustments throughout the year based on our estimates of full year performance relative to targets established at the beginning of the year. Additionally, as we saw in the second quarter of this year; incentive compensation expenses can be elevated due to grants for our equity settled long-term incentive awards and the associated required acceleration of the related expense for retirement eligible employees. Exhibit D incentive compensation totals include approximately \$6 million in total for both of these noted items during the third quarter.

Ceding commissions on reinsurance transactions in the third quarter of 2016 were \$5.5 million, compared to \$5 million in the second quarter of 2016 and \$1.3 million in the third quarter of 2015. We maintain our expectations that fourth quarter 2016 operating expenses will reflect in the successful application of our targeted efficiency initiatives that we've disclosed previously. We do however anticipate our variable operating expenses to be proportionally higher given our higher than expected mortgage insurance business volumes. This further highlights the scalability of our business model and represents a positive for our shareholders. These volume-related variable expenses for the third quarter of 2016 were approximately \$3 million higher than in the same quarter of 2015.

Overall, we are pleased with the progress we've made and the discipline we have exercised in managing our expenses to our expected 3% to 5% reduction we had targeted, which had assumed NIW levels that were largely consistent with the prior year. At Radian, we have a culture of continuous process improvement, which serves our customers, our shareholders and our employees very well.


Moving now to taxes. We currently estimate our annualized effective tax rate for the year before discrete items to be approximately 38% above the statutory rate of 35%, primarily because of material portion of the losses related to our convertible debt repurchases that are non-deductible for tax purposes. Our actual effective tax rate for the third quarter was 34.8%. The overall reduction in our third quarter effective tax rate was primarily driven by our 2015 return-to-provision accrual adjustment, which is normally recorded as a discrete item in the third quarter of each year.

And lastly moving to capital. Our recently announced capital activities and those completed this quarter are further indications of the improved outlook for both our company and our industry, we have demonstrated discipline and prudence to date, and we'll continue to be opportunistic and deliberate in our management of capital. We have also largely completed the capital plan that we outlined last year, whereby we sought to improve our capital structure by removing the convertible notes and distributing our debt maturities more evenly over time.

We continue to move forward on our path to returning to investment grade of the holding company. On September 28, 2016, we received a rating upgrade for S&P for both Radian group and Radian Guaranty, putting us one step closer to our goal for Radian Group. Radian Guaranty continues to be an investment grade rated company by both Moody's and S&P. Radian Guaranty's P Myers available asset cushion is approximately 7% of minimum required assets consistent with our expectations.

Keep in mind that in addition to the cushion of the operating company, there is also accessible capital at the parent company that currently represents another 6% of minimum required asset after our expected future capital

Q3 2016 Earnings Call



actions, based on our projections and the current requirements under the P Myers. It is also expected that Radian Guaranty will continue to build available assets organically each quarter.

On June 29, Radian Group announced the plan to execute \$125 million common equity share repurchase program. Subsequent to that announcement and during the third quarter, the company adopted a Rule 10b5-1 plan to implement the program. Due to the timing of the implementation and the parameters of the 10b5-1 plan, Radian did not repurchase any shares of its common stock during the third quarter. As the parameters of the plan are value-based, the pace of future repurchases is uncertain. This authorization is expected to remain effective through June 2017, and Radian has the ability to recalibrate the parameters of the 10b5-1 plan periodically, though changes to the plan can only take effect during an open trade window.

Additionally, we purchased approximately \$21 million of face value of our outstanding 2.25% convertible senior notes due to 2019, and settled those in cash, reducing our diluted share count by approximately 2 million shares. As we announced last quarter, we also redeemed the remaining \$196 million aggregate principal amount outstanding of our 9% senior notes due 2017. Radian Group paid an aggregate redemption amount of \$211 million including accrued interest through the redemption date.

The combination of all of our 2016 capital actions has decreased the company's total number of diluted shares by 23.1 million shares or by approximately 10%. After all of our planned uses of the cash, our available holding company liquidity at the end of the third quarter would be approximately \$250 million, though keep in mind that the timing related to some of these actions may extend over the next 12 months. As a result of these actions, Radian's debt to capital ratio is now well below our target of 30% at approximately 27%.

Our plans for future capital actions will be in the context of positioning the company for future growth while being mindful of further rating agency upgrades and shareholder preferences. We expect further significant improvement in our capital and liquidity position over time, given the help of our Mortgage Insurance business and we will keep investors well informed of our plans. I'll now turn the call back over to S.A.

Sanford A. Ibrahim

Chief Executive Officer & Director, Radian Group, Inc.

Thank you, Frank. Before we open the call to you questions, let me remind you that we set a record for Radian in writing the highest volume of new flow MI business. This new business helps [ph] fuel our (31:13) insurance in force growth and extend our earnings momentum to be benefited in the quarter from positive credit trends, including another decline in our total number of delinquent loans, high cure rates and outstanding performance from our newer books of MI business.

We successfully completed capital actions of the quarter and a year that have improved our capital structure and collectively decreased a total number of diluted shares by nearly 10%.

With that, Cynthia, we would like to open the call to questions.

QUESTION AND ANSWER SECTION

Operator: Certainly [Operator Instructions] our first question will come from the line of Eric Beardsley from Goldman Sachs your line is open.

Eric Beardsley

Analyst, Goldman Sachs & Co.

C

Hi, thank you. Just a question on the claim rate you mentioned taking down from 12.5% to 12%. Just want to get your thoughts, I guess, in what you needed to see over the next year or so or few quarters to bring that down further and hopefully where do you expect that to settle out?

J. Franklin Hall

Chief Financial Officer & Executive Vice President, Radian Group, Inc.



Sure, so at the beginning of the year, I think we had guided to an expectation of roughly 100 basis points, a decrease in the default to claim rate, which we have only experienced this year. I think, as we continue to look at that, that if we see continuation and improvement in the trends that we're seeing thus far, we've reevaluated every quarter. But again as those trends would continue, we would expect to see that reflected in the assumptions of the model.

Eric Beardsley

Analyst, Goldman Sachs & Co.



Got it and then just on the benefit you've been having from the Single Premium Policies prepaying. I guess, now, if you were to stay in the high 70s% persistency rate, where should we expect that number to be and, I guess – at what point does it become much less significant?

J. Franklin Hall

Chief Financial Officer & Executive Vice President, Radian Group, Inc.



Yeah, I think if you turn to exhibit D, we've actually called out that item separately and I think you can match up what the acceleration is relative to what persistency levels have been, and just make your own best estimate of what that is.

I mean, certainly as we continue to write a mix of business between monthlies and singles, naturally, will see prepayments, I think for some time as we've indicated. So there is, what I would call it, a normalized level though, I wouldn't hazard a guess of what that is, but certainly in the period, we saw an elevation.

Eric Beardsley

Analyst, Goldman Sachs & Co.



Got it, if you're to have the MBA forecast play out next year with the 40% decline or so in refi, do you have any rough estimate in where that could go?

J. Franklin Hall

Chief Financial Officer & Executive Vice President, Radian Group, Inc.

Д

You know, I don't.

Radian Group, Inc. (RDN) **Corrected Transcript** Q3 2016 Earnings Call 27-Oct-2016 Eric Beardsley Analyst, Goldman Sachs & Co. Great thank you. J. Franklin Hall Chief Financial Officer & Executive Vice President, Radian Group, Inc. Thank you. **Operator:** Thank you. Our next question comes to line of Douglas Harter with Credit Suisse. Your line is open. Douglas Harter Analyst, Credit Suisse Securities (USA) LLC (Broker) Thanks. Sort of along the same lines, but with rates having backed up this quarter, how quickly does persistency move and follow rates. J. Franklin Hall Chief Financial Officer & Executive Vice President, Radian Group, Inc. You know, again that is really hard to estimate. I think we have seen what I would call a little mini refi periods quarter-to-quarter and you've seen what the impact has been on persistency. Again, very tough number to estimate, which is why we're trying to guide more on the longer term over time. Low 80s%-type persistency rate, but on a quarter-to-quarter basis, it really is a tough number to estimate. Douglas Harter Analyst, Credit Suisse Securities (USA) LLC (Broker) Got it. And then switching to the share buyback, anything you can give us a far as the expected pace at which the \$125 million will be used? J. Franklin Hall Chief Financial Officer & Executive Vice President, Radian Group, Inc. In that number too is a difficult one to estimate, in our 10b5-1 program is a value-based plan. And it is tough to estimate certainly what a future stock price would be, how the pace of repurchases will perform across the range of value scenarios there. So very difficult to estimate. Douglas Harter Analyst, Credit Suisse Securities (USA) LLC (Broker) All right, thank you.

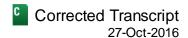
Operator: Our next question comes from the line of Mark DeVries from Barclays your line is open.

First just a follow up on the last point. Frank, if the stock price is held at current levels, do you have any sense for

what pace the repurchases would be done?

Mark C. DeVries
Analyst, Barclays Capital, Inc.

Q3 2016 Earnings Call



J. Franklin Hall

Chief Financial Officer & Executive Vice President, Radian Group, Inc.

So we don't provide any color or commentary around the specifics of the parameters in the 10b5-1 plan. So I'd want to stay away from that question specifically. But I will just remind you with our earlier repurchase program, we were able to accomplish that one in a very short time horizon because the stock was trading very low relative to book value and tangible book value.

We bought back shares under the last repurchase program at about 88% of book value and right at tangible book value. But that was, I would say, a unique set of circumstances during the last one. But again, I don't think I can provide much color beyond what we've said on the 10b5-1 plan.

Mark C. DeVries Analyst, Barclays Capital, Inc. Okay. Do you have any flexibilities of purchase outside of that plan as well? J. Franklin Hall Chief Financial Officer & Executive Vice President, Radian Group, Inc. We do not, but as I said in the prepared comments, we do have the ability to adjust the parameters, but those changes can only take effect during an open trading window. Mark C. DeVries Analyst, Barclays Capital, Inc. Okay. So just to clarify one of the other points. You indicated you've got about \$250 million liquidity at the holding company after intended uses. Does that include both \$125 million on the repurchases and also buying back what's remained outstanding of the converts? J. Franklin Hall Chief Financial Officer & Executive Vice President, Radian Group, Inc. It does, yes. So absent those items, we have roughly \$485 million in cash. Mark C. DeVries Analyst, Barclays Capital, Inc. Yes, okay. If the stock price hold to these levels for another 10 days, should we expect that you're going to call the remaining 2019 converts?

Mark C. DeVries

J. Franklin Hall

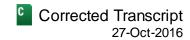
Analyst, Barclays Capital, Inc.

Okay, fair enough. And for that remaining \$250 million of liquidity, how should we think about - I know you have been hesitant to kind of indicate what a normal buffer is, but should we think the rest of that would be available for additional share repurchases once you've gone through the current authorization?

We're certainly mindful of the call feature of those converts, and we're paying attention to it.

Chief Financial Officer & Executive Vice President, Radian Group, Inc.

Q3 2016 Earnings Call



J. Franklin Hall

Chief Financial Officer & Executive Vice President, Radian Group, Inc.

No, what we said previously and this is in conjunction with our capital plan and our quest to return to investment grade, we do expect to maintain some constant level of parent company liquidity. I think previously we said between \$300 million and \$350 million. But in the context of the P Myers cushion in particular, we expect to continue to build that organically at the writing company and the additional holding company liquidity that we have technically is available as an additional buffer, and on a combined basis, we said that on a combined between Radian Guaranty and Radian Group, if that buffer is between 10% and 15%, we're comfortable there. But no, I would set the expectation that we would expect to maintain a certain level of cash on an ongoing basis at parent company.

Mark C. DeVries

Analyst, Barclays Capital, Inc.

Okay. But that's why you're building the buffer within Radian Guaranty. So at some point you reached that buffer inside Radian Guaranty, [indiscernible] (39:31).

J. Franklin Hall

Chief Financial Officer & Executive Vice President, Radian Group, Inc.

Not necessarily, I would say the capital planning for Radian Guaranty at some point diverges from the capital planning at Radian Group, and again technically, the Radian Group liquidity is available for the cushion. But as that cushion builds at Radian Guaranty, we wouldn't necessarily expect to free up the cash that we are holding at Radian Group.

Mark C. DeVries

Analyst, Barclays Capital, Inc.

Okay got it, all right thanks.

J. Franklin Hall
Chief Financial Officer & Executive Vice President, Radian Group, Inc.

And let me just further clarify the reason for maintaining that \$300 million to \$350 million of Radian Group is to have an amount that is sufficient to repurchase any single-year debt maturity. And that's important as we think about [ph] rating agency confederation (40:19).

Operator: Thank you. And our next question will come from the line of Bose George with KBW your line is open.

Bose George

Analyst, Keefe, Bruyette & Woods, Inc.


Hey, good morning. Actually I don't know if you've mentioned this in the text, but given the estimate for your market share, I mean it looks like you might have taken some [ph] share tips (40:38) relative to the peers that have announced already.

J. Franklin Hall

Chief Financial Officer & Executive Vice President, Radian Group, Inc.

Sure. Teresa?

Q3 2016 Earnings Call



Teresa Bryce Bazemore

President, Radian Guaranty Inc., Radian Group, Inc.

Α

Good morning. And we actually don't know that number yet, until we see the reporting from every one come through. We're excited about the amount of business that we were able to write over the quarter, and we would hope that we've seen an elevated market share, we won't know that until we get all that data.

Bose George

Analyst, Keefe, Bruyette & Woods, Inc.

And presumably in terms of any fallout from the arch, United Guaranty Merger, that's also to be seen what that does to your market share.

Teresa Bryce Bazemore

President, Radian Guaranty Inc., Radian Group, Inc.

Д

That's absolutely right. I mean Arch said that they expected to see some reduction in the overall combined market share, and as you can expect, we're constantly focused on gaining share from a day-to-day perspective. So, we would certainly be looking to get as much of that, sort of disrupted share as possible. We continue to focus on our differentiation, where we believe we've got strong relationships and service, and the benefit of the Clayton products, and so forth. But we haven't really seen that yet and that's not atypical given the fact that that merger hasn't occurred yet.

Bose George

Analyst, Keefe, Bruyette & Woods, Inc.

Okay, that make sense, thanks. And then actually switching to the average premium, what is the average premium on the new insurance written currently, just given that your credit mix keeps improving?

J. Franklin Hall

Chief Financial Officer & Executive Vice President, Radian Group, Inc.

Δ

Sure, on a portfolio basis. I think we've said previously that we expect to have that hover right around the 50 basis point level, but on the new business it really does depend upon that mix of new business that we're writing. So some quarters, it may be a little below the 50 basis point, some quarters maybe a little above. But I think the important point to remember here is that our rate card is calibrated such that irrespective of the FICO LTV bucket, and what that the basis point charge actually is the returns are more evenly distributed across the rate card. So on a return basis, there really is no change quarter-to-quarter in what our expected returns are in the business.

Bose George

Analyst, Keefe, Bruyette & Woods, Inc.

C

Okay, that's great. Just one more on the Mortgage Services segment. The improvement in the revenues, is that related to your earlier comment about the improvement in single family securitization activity, and then just sort of going forward, how should we think about when that gets to better profitability, is that from revenues, is that from expenses or just more color on that would be great?

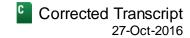
J. Franklin Hall

Chief Financial Officer & Executive Vice President, Radian Group, Inc.

Δ

Sure. The single family rental securitization certainly was a contributor to the volume and we had some other businesses there picked up, as well as, I shared in my prepared remarks. And I think what we do expect to see is

Q3 2016 Earnings Call



that revenue increases, margin should expand as we scale up from that level of fixed cost. And the variable costs associated with that are relatively low, so we should see margin expansion there.

But yeah, I would call it just basic blocking and tackling that will get us to improve performance on the near term and then certainly if there is a return to private label market that certainly would be a significant change in the profile of what drives the revenue overall. But I wouldn't expect that to happen in the near term.

Bose George

Analyst, Keefe, Bruyette & Woods, Inc.

Okay, great thanks.

Operator: Our next question comes from line of Phil Stefano of Deutsche Bank. Your line is open.

Phil M. Stefano

Analyst, Deutsche Bank Securities, Inc.

Yeah, thanks and good morning. I just want to revisit a conversation a couple callers back about the building capital at Radian Guaranty versus Radian Group, and maybe you can help us think about – are the conversations starting to happen about potentially upstreaming dividends? Or there's not important conversations to have at this point? Maybe just some thoughts around that as the capital cushion continues to build.

J. Franklin Hall

Chief Financial Officer & Executive Vice President, Radian Group, Inc.

Sure, it is certainly important as we think about our overall capital planning for the next several years. The cushion will continue to build in Radian Guaranty and I think we've discussed previously that at some point, we would expect to approach Pennsylvania with a request for a special dividend. But at this time, given where holding company liquidity is, given the other creative sources and uses of capital that we have in the surplus notes, etcetera, we don't see that happening in the foreseeable future.

But what we have a very good relationship with our Pennsylvania regulator and would expect if the need arises to present a compelling case to request a special dividend, but we don't see that happening in the near future.

Sanford A. Ibrahim

Chief Executive Officer & Director, Radian Group, Inc.

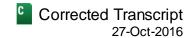
But also keep in mind that our holding company liquidity needs on a day-to-day basis are minimal because we have an expense sharing agreement with our subsidiaries, so we do not need to get dividends to pay for the holding company expenses on a regular booking basis.

Phil M. Stefano

Analyst. Deutsche Bank Securities, Inc.

Okay, that [ph] sounds (45:51) pretty nicely into the next question I had looking at the allocation of corporate expenses. It feels like 2016 has been a bit more heavily weighted toward services. If I recall correctly, first quarter 2016, there was some commentary about severance charges and that might be skewing it, but if feels like there's been an uptick in management's time spent looking at the Clayton business. Is that being driven by maybe some of the things you're seeing in headlines or is there anything else that's kind of caused a more permanent shift in management [indiscernible] (46:24) services.

Q3 2016 Earnings Call



J. Franklin Hall

Chief Financial Officer & Executive Vice President, Radian Group, Inc.

A

Yes, I would not describe it as anything situationally specific, so periodically we go through a time allocation exercise within group and we make an estimation of the time that's spent in different places of the business to help guide us in our allocations. I wouldn't read too much into that number, but that is an accounting estimate, an estimation of that we used to facilitate our segment reporting.

Sanford A. Ibrahim

Chief Executive Officer & Director, Radian Group, Inc.

A

And at a higher level as I commented earlier. We are looking at leveraging the combined capabilities of our risk of our mortgage insurance-related risk insights with the broader mission we have through the Clayton businesses in developing new – leveraging new ways of delivering risk management services to our costumer and more about that in the future, we're always looking at creating future opportunities.

Phil M. Stefano

Analyst, Deutsche Bank Securities, Inc.

It was a great point, thanks and best of luck.

Sanford A. Ibrahim

Chief Executive Officer & Director, Radian Group, Inc.

A

Thanks

Operator: Thank you, our next question comes from the line of Vic Agrawal with Wells Fargo, your line is open.

Vic Agrawal

Analyst, Wells Fargo Securities LLC

Thanks, good morning.

Analyst, Wells Fargo Securities LLC

J. Franklin Hall

А

Chief Financial Officer & Executive Vice President, Radian Group, Inc.

Good morning.

Vic Agrawal

C

I think you said that you're expecting 2017 NIW to be slightly lower than 2016, and I think you mentioned roughly \$1 billion purchase market. If we see rates that we're seeing now back up, we see another 25 basis points back up in the mortgage rates, how do you kind of view that, and given the 2017 expectations laid down?


Sanford A. Ibrahim

Δ

Chief Executive Officer & Director, Radian Group, Inc.

I'll ask Teresa to answer the question on any volume related things, but in my comments, I did not mention NIW volume. What I said was we expect the mortgage origination market to be modestly lower – my portion of the mortgage origination market to be modestly lower with two moving parts: the refi business shrinking dramatically next, that's what the projection show, but the purchase market being the highest in the last 10 years, which is very

Q3 2016 Earnings Call



positive for us and the net effect of the two I mentioned would be a modest reduction in the sizes of the market available to MI. Now, Teresa?

Teresa Bryce Bazemore

President, Radian Guaranty Inc., Radian Group, Inc.

I think the only thing that I would add is that you also talked about the fact that as MI's, we do three to four times better in a purchase market, and so that's why we would expect to only see a smaller effect on the MI market than the overall market might see. So that's really what we commented on.

Sanford A. Ibrahim

Chief Executive Officer & Director, Radian Group, Inc.

But we're not projecting NIW from next year at this point.

Vic Agrawal

Analyst, Wells Fargo Securities LLC

Thanks, thanks for clarification and then on your Q3 NIW, then sort of the LTV composition shifted a little bit. Is that more indicative of what you're planning to see in the future or is that just sort of a onetime anomaly here?

Teresa Bryce Bazemore

President, Radian Guaranty Inc., Radian Group, Inc.

Yes I think that in some respects we were expecting to see a little bit of uptick in terms of the [ph] 97s (49:38) if that's what you're talking about. There's been a lot of focus on sort of expanding credit and having programs that would allow for those programs.

So I don't know that we would see large upticks in that in the future, but I think we were all expecting to see some uptick given the focus there.

Vic Agrawal

Analyst, Wells Fargo Securities LLC

Okay. Thanks for the comment.

Teresa Bryce Bazemore

President, Radian Guaranty Inc., Radian Group, Inc.

Absolutely.

Operator: Thank you. Our next question comes from the line Chris Gamaitoni with Autonomous Research your line is open.

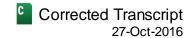
Chris Gamaitoni

Analyst, Autonomous Research US LP

Good morning, everyone.

[indiscernible] (50:15)

Q3 2016 Earnings Call



Chris Gamaitoni

Analyst, Autonomous Research US LP

Congratulations on the strong NIW quarter. I was wondering if you can give us some color where the performance came from. Was it a couple of large customers, bank channel? I asked as the purchase growth was similar to other players that have also reported, but refi was certainly [ph] an outperformance part (50:34), so I'm trying to understand what exactly happened in your origination channel that drove an outperformance.

Teresa Bryce Bazemore

President, Radian Guaranty Inc., Radian Group, Inc.

So I think there were a number of different dynamics so it's sort of hard to say kind of all of them, but I would say that part of it is just that we had said that once the pricing and the industry sort of leveled out that we would expect to see Radian gain in share because we felt like we could differentiate ourselves based on our relationships and our service and so forth. And so I think, we've seen that play out now in both the second and third quarter. Once that happen, we continue to see growth in the credit union segment that's something that we talked about focusing on. And also we have very strong relationships as well with some of the large nonbank originators, who have continued to show growth. So I think it's coming in a number of different ways, but that's exactly what we were talking about when we said we thought that we could differentiate ourselves with price being kind of on a relatively level playing field.

Chris Gamaitoni

Analyst, Autonomous Research US LP

Perfect. And this is a follow-up maybe for Derek. I was wondering if you can give us any color into the reasons you're seeing for the 2.3% cure rate on pending claims? Is it the theory of documents unable to be found to prove the claim is valid or what was the change in trend you're seeing on that level.

Derek V. Brummer

Chief Risk Officer & Executive Vice President, Radian Group, Inc.

I think part of that actually has to do with home price appreciation, so oftentimes what you'll have is -I mean those cures claim submitted, but [indiscernible] (52:17) they actually keep the property notes submitted claim, it might be more advantageous to keep the property dispose of it. So I think that some of what you're saying in terms of that uptick.

Chris Gamaitoni

Analyst, Autonomous Research US LP

Makes sense. Thank you so much.

Operator: Thank you. Our next question comes from the line of Geoffrey Dunn with Dowling & Partners. Your line is open.

Geoffrey Murray Dunn

Analyst, Dowling & Partners Securities LLC

Thank you. Good morning.

Sanford A. Ibrahim

Chief Executive Officer & Director, Radian Group, Inc.

FACTSET: callstreet
1-877-FACTSET www.callstreet.com

Q3 2016 Earnings Call

Corrected Transcript
27-Oct-2016

Good morning, Jeff.

Geoffrey Murray Dunn

Analyst, Dowling & Partners Securities LLC

Teresa, if we believe the MBA forecast originations, it looks like we might have seen an uptick this year in purchase penetration just in general for the industry. Is that something you think the industry is experiencing and what's driving that?

Teresa Bryce Bazemore

President, Radian Guaranty Inc., Radian Group, Inc.

Yeah, I mean I think we've seen maybe a little bit there. And we've seen it to be a little bit higher than we would have necessarily expected, and certainly we're hoping that that continues.

Geoffrey Murray Dunn

Analyst, Dowling & Partners Securities LLC

And was that more first time home buyers coming in the market or what's shifting.

Teresa Bryce Bazemore

President, Radian Guaranty Inc., Radian Group, Inc.

That's really hard to tell, Jeff, I mean, I think, some of it is certainly first time home buyers coming into the market.

Geoffrey Murray Dunn

Analyst, Dowling & Partners Securities LLC

Okay, with respect to FHA a month or so maybe a little less out from the annual report, who knows what happens with the rates, but is there any chatter in Washington about the standards to which FHA's capital is held, maybe evolving that from the pre-crisis standards?

Teresa Bryce Bazemore

President, Radian Guaranty Inc., Radian Group, Inc.

There is continued to be discussion about that. I think actually, [indiscernible] (53:47) made some comments on it not too long ago because you remember there is that 2% statutory cushion. But in fact, there is a lot of discussion about whether that cushion should be higher than that. But there's just sort of been a dialogue about it. I don't know that anybody is actually planning to do anything specific about that.

Geoffrey Murray Dunn

Analyst, Dowling & Partners Securities LLC

Okay, And then Frank, do I remember correctly that the quota runs through the end of this year and then the [indiscernible] (54:15).

J. Franklin Hall

Chief Financial Officer & Executive Vice President, Radian Group, Inc.


No, that quota share session also covers the new business and next year as well.

Geoffrey Murray Dunn

Analyst, Dowling & Partners Securities LLC



Q3 2016 Earnings Call



Okay, as you're thinking about reinsurance planning meant for 2018, obviously, there's a leverage benefit to your returns of maintaining reinsurance, but there are alternatives in the market. Any initial expectations for how you might treat the book beyond 2017?

J. Franklin Hall

A

Chief Financial Officer & Executive Vice President, Radian Group, Inc.

Yeah, this is Frank. What we said historically and our actions have supported this is that we will use reinsurance more as a risk management tool and not a capital management tool. So to the extent that we see development in the portfolio that is getting maybe a little heavily concentrated in one area or another. That is our primary and intended use there.

Geoffrey Murray Dunn

Analyst, Dowling & Partners Securities LLC

Okay, great. Thank you.

Operator: Our next question comes from the line of Jack Micenko with SIG. Your line is open.

Jack Micenko

Analyst, Susquehanna Financial Group LLLP

Good morning. Frank, in your prepared comments you said that the fourth quarter operating expense line more reflect the initiatives that have been taking place. I think you had about \$3.5 million or \$3.6 million between severance and tax – and then kind of \$12 million number as of year-to-date. Does that imply that those one-timers are going to be burning off here pretty sharply going forward or how do we think about those other items?

J. Franklin Hall

Chief Financial Officer & Executive Vice President, Radian Group, Inc.

Yes, so on a comparative basis and really been thinking ahead to the fourth quarter of 2016, what we've said is that we're really managing the expenses associated with running the business down by 3% to 5% lower level. So we'll continue to highlight the things that we consider to be lumpy or perhaps have some timing attributes that are a little unusual. But we – I would expect just business as usual, we'll always have some lumpiness to it, and certainly the volume related for this period and for next period as well, and there are still some expected costs associated with fully implementing our expense plan.

So I hope that's helpful, and it's part of reason why we've developed Schedule D in the earnings release just to try to highlight some of those material moving parts.

Jack Micenko

Analyst, Susquehanna Financial Group LLLP

Okay. But then I guess at a high level, is it safe to assume that these types of expenses are driver and that over time they should be lower, not higher?

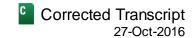
J. Franklin Hall

Chief Financial Officer & Executive Vice President, Radian Group, Inc.

It really depends on the particular item. So, for instance, severance cost is a good example. It's probably elevated

It really depends on the particular item. So, for instance, severance cost is a good example. It's probably elevated this year relative to what a business as usual expectation would be on an ongoing basis. Expenses associated with again implementing our expense reduction plan is another type of expense that we would expect to burn off

Q3 2016 Earnings Call



over time. But other costs, again, some of the accounting associated with the incentive plans is just naturally lumpy, and we'll continue to call those out.

Jack Micenko

Analyst, Susquehanna Financial Group LLLP

Okay, fair. That answers the question. And then, Teresa, is there any way a front-end plan works without an FHFA [ph] GSE (57:50) reduction? What should we think about there?

Teresa Bryce Bazemore

President, Radian Guaranty Inc., Radian Group, Inc.

So I think if you don't – I think you could certainly do a front-end without the reduction. I don't know how it would compete ultimately from an FHA point of view. But when you think about it – and part of the point here is to reduce the actual risk that the GSEs are taking on in the first place. And it seems very easy to do that when you're talking about risks we are already have and just expanding that risk [ph] some (58:26).

Certainly, our view is that if we're taking on more of that risk, then that GSE should be charging less in terms of LLPAs because they have a reduced and more remote risk than what they have today. But I think that it could work but it wouldn't be as advantageous.

Jack Micenko

Analyst, Susquehanna Financial Group LLLP

Okay, okay. And then one more for Frank, sorry, what's the path you see to the investment grade at Radian Group? I mean, are there any yardsticks in your mind you're looking at and saying, hey, these are pivotal points over the next 12 to 18 months that we should be thinking about?

J. Franklin Hall

Chief Financial Officer & Executive Vice President, Radian Group, Inc.

For the most part, we have achieved most of the hurdles that existed previously, certainly the debt to total capitalization getting that below 30%, maintaining some level of holding company liquidity, etcetera. I think from this point forward, it really is just the passage of time and an overall industry view that will probably drive most of the future upgrades.

Jack Micenko

Analyst, Susquehanna Financial Group LLLP

Okay. Now that answers it. Thank you.

Operator: Our next question comes from the line of Mihir Bhatia with Bank of America. Your line is open.

Mihir Sudhir Bhatia

Analyst, Merrill Lynch, Pierce, Fenner & Smith, Inc.


Hello. Most of my questions have been answered. But if I could just – maybe if you guys can just spend a few minutes discussing the competitive environment particularly around LPMI, I think that will be helpful for us.

Teresa Bryce Bazemore

President, Radian Guaranty Inc., Radian Group, Inc.

А

Q3 2016 Earnings Call



Sure. So there's always been competition when it comes to LP pricing, and I think that hasn't changed although I do believe it's moderated some over the last few months. So one of the things I think is probably worth pointing out is that for those of you who may not be familiar, California also recently issued guidance to the industry essentially stating that any discount to pricing, whether they're lender-paid or borrower-paid, have to be provided to all similarly situated lenders. So in other words, you can't selectively discount on a lender-by-lender basis which we've seen.

And with respect to the impact on us, we recently completed an underwriting exam in California, and California approved the process that we will go through to evaluate pricing eligibility of lenders. So we don't foresee any problems for us, but we can't speak for others in the industry. But we do believe it could affect some of the others in the industry based on what we've seen in the market.

Sanford A. Ibrahim

Chief Executive Officer & Director, Radian Group, Inc.

In fact, let me add from a Radian perspective, we're very pleased with this development.

Mihir Sudhir Bhatia

Analyst, Merrill Lynch, Pierce, Fenner & Smith, Inc.

Right. So I guess along those lines then, in terms of the industry consolidation and maybe it's just a slightly different topic, but can you discuss not just the market share implications, do you guys have a view on in terms of what that does towards maybe putting in – bringing a little more discipline around pricing and maybe in the different channels too because if they're going to lose market, is there a channel that you expect to gain a little bit more market share in versus the others? I think that would be helpful. And that's it. Thank you.

Teresa Bryce Bazemore

President, Radian Guaranty Inc., Radian Group, Inc.

Just very briefly, I mean, I think if you think about the [indiscernible] (01:02:00) combination, both of them are using the black box pricing which has less transparency, and our expectation would be that we would see kind of one black box going forward. We think that's a positive. Most of the customers we have like the sort of rate card risk-based pricing that we have. But overall, I mean, I think that it's hard to sort of say what any sort of changes would mean. We're just continuing to focus on what our customers are looking for and how we deliver the right kind of experience to them.

Sanford A. Ibrahim

Chief Executive Officer & Director, Radian Group, Inc.

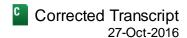
One of our biggest trends which was the reason why when I was a Radian customer I did a lot of business with Radian is the fact that we have great customer relationships, and you saw the example of that this quarter. We also – we have been talking about periodically – have a very focused effort on credit unions. And then the other thing that Teresa has talked about in the past is we have a group of inside sales teams, which is very unique, that focuses on calling not only smaller customers which otherwise economically we couldn't with the traditional sales force, but we also use that to call loan officers and larger customers.

Mihir Sudhir Bhatia

Analyst, Merrill Lynch, Pierce, Fenner & Smith, Inc.

Got it. Okay. Thank you.

Q3 2016 Earnings Call



Teresa Bryce Bazemore President, Radian Guaranty Inc., Radian Group, Inc. Sure thing.	A
Thanks, Mihir.	
Operator: Thank you. And our final question will come from the line of Mackenzie Aron with Zelman & Associates. Your line is open.	
Mackenzie Aron Analyst, Zelman & Associates	Q
Thanks. Good morning.	
Teresa Bryce Bazemore President, Radian Guaranty Inc., Radian Group, Inc.	A
Good morning.	
Mackenzie Aron Analyst, Zelman & Associates	Q

I guess just one question on the risk sharing, obviously very small at this point, but can you just maybe talk about the returns on that business, just how it compares maybe order of magnitude to what you would see on the primary MI? And just going forward assuming that opportunity does grow, how you would think about allocating the capital between the primary MI and potential risk sharing opportunities?

J. Franklin Hall

Chief Financial Officer & Executive Vice President, Radian Group, Inc.

Sure. So the first part of the question, our interest in participating in a pilot program was really just to stay close to it and see how the programs develop. As far as what our long-term participation would be, it really is in the context of what types of returns, what is the risk return profile, et cetera. So I think it's premature to talk about allocations of capital there because our primary focus really is just around generating higher returns on our capital.

Mackenzie Aron

Analyst, Zelman & Associates


That makes sense. Teresa, maybe you're the right person to answer this because as you continue to kind of face the pushback that the GSEs have had around counterparty, where do you think the biggest opportunity is for the industry to kind of win them over? Is it on the cash collateral that's the biggest impediment or kind of what do you see as, going forward, the opportunity there to allow risk sharing to become more front-end?

Teresa Bryce Bazemore

President, Radian Guaranty Inc., Radian Group, Inc.

Mackenzie, I think we're focused on really making the case to FHFA about why this is the right way to do it, why there is more transparency for the system overall, and why to the - I mean, while there is a difference of opinion

Q3 2016 Earnings Call



on whether or not it would ultimately translate to a benefit to the borrower, we believe that it has the best – it's the best avenue for identifying an opportunity to get a benefit to the borrower.

So we're really focused in our conversations, not just with the GSEs but also with the FHFA to make those points.

Mackenzie Aron

Analyst, Zelman & Associates

Okay, great. Thank you.

Operator: Speakers, I'd like to turn it back over to you for any closing comments.

Sanford A. Ibrahim

Chief Executive Officer & Director, Radian Group, Inc.

Thank you, Cynthia, and thank you, all, for participating in our call, and thank you for the terrific questions and for the congratulations we got. See you next quarter.

Operator: Thank you. And, ladies and gentlemen, that does conclude your conference for today. Thank you for your participation and for using AT&T Executive Teleconference Service. You may now disconnect.

Disclaimer

The information herein is based on sources we believe to be reliable but is not guaranteed by us and does not purport to be a complete or error-free statement or summary of the available data. As such, we do not warrant, endorse or guarantee the completeness, accuracy, integrity, or timeliness of the information. You must evaluate, and bear all risks associated with, the use of any information provided hereunder, including any reliance on the accuracy, completeness, safety or usefulness of such information. This information is not intended to be used as the primary basis of investment decisions. It should not be construed as advice designed to meet the particular investment needs of any investor. This report is published sol ely for information purposes, and is not to be construed as financial or other advice or as an offer to sell or the solicitation of an offer to buy any security in any state where such an offer or solicitation would be illegal. Any information expressed herein on this date is subject to change without notice. Any opinions or assertions contained in this information do not represent the opinions or beliefs of FactSet CallStreet, LLC, or one or more of its employees, including the writer of this report, may have a position in any of the securities discussed herein.

THE INFORMATION PROVIDED TO YOU HEREUNDER IS PROVIDED "AS IS," AND TO THE MAXIMUM EXTENT PERMITTED BY APPLICABLE LAW, FactSet Calistreet, LLC AND ITS LICENSORS, BUSINESS ASSOCIATES AND SUPPLIERS DISCLAIM ALL WARRANTIES WITH RESPECT TO THE SAME, EXPRESS, IMPLIED AND STATUTORY, INCLUDING WITHOUT LIMITATION ANY IMPLIED WARRANTIES OF MERCHANTABILITY, FITNESS FOR A PARTICULAR PURPOSE, ACCURACY, COMPLETENESS, AND NON-INFRINGEMENT. TO THE MAXIMUM EXTENT PERMITTED BY APPLICABLE LAW, NEITHER FACTSET CALLSTREET, LLC NOR ITS OFFICERS, MEMBERS, DIRECTORS, PARTNERS, AFFILIATES, BUSINESS ASSOCIATES, LICENSORS OR SUPPLIERS WILL BE LIABLE FOR ANY INDIRECT, INCIDENTAL, SPECIAL, CONSEQUENTIAL OR PUNITIVE DAMAGES, INCLUDING WITHOUT LIMITATION DAMAGES FOR LOST PROFITS OR REVENUES, GOODWILL, WORK STOPPAGE, SECURITY BREACHES, VIRUSES, COMPUTER FAILURE OR MALFUNCTION, USE, DATA OR OTHER INTANGIBLE LOSSES OR COMMERCIAL DAMAGES, EVEN IF ANY OF SUCH PARTIES IS ADVISED OF THE POSSIBILITY OF SUCH LOSSES, ARISING UNDER OR IN CONNECTION WITH THE INFORMATION PROVIDED HEREIN OR ANY OTHER SUBJECT MATTER HEREOF.

The contents and appearance of this report are Copyrighted FactSet CallStreet, LLC 2016 CallStreet and FactSet CallStreet, LLC are trademarks and service marks of FactSet CallStreet, LLC. All other trademarks mentioned are trademarks of their respective companies. All rights reserved.