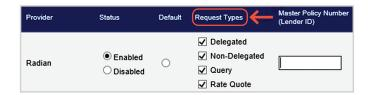
User Guide

Mortgage Insurance

Ordering Radian Delegated MI in MortgageBotLOS™

Set Up: Your system administrator must activate Radian as an **MI Provider** and select the allowable request types in order to obtain MI rate quotes and submit Orders.

This will allow the users to submit various request types including the non-delegated to Radian.

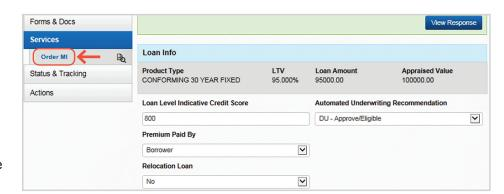


1

Ordering Delegated Mortgage Insurance

Notify Radian of delegated underwriting and obtain a commitment by selecting the **Services** tab, then **Order MI**.

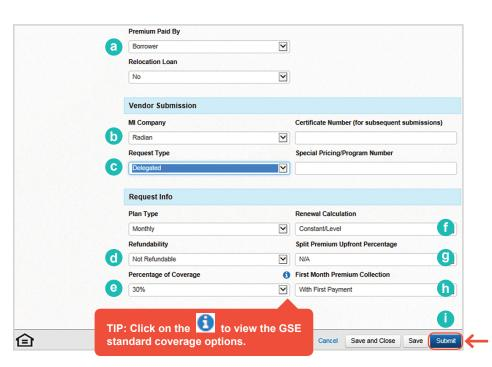
Credit Score and AUS data will prepopulate if these services have been generated.



2

Provide Order Information

- a Indicate who will pay the MI in the **Premium Paid By** field.
- **b** Select **Radian** as the MI Company.
- c Indicate a request type of **Delegated**.
- d Identify if the premium should include a refund option in the **Refundability** field.
- Enter the Percentage of Coverage.
- f Select the Renewal Calculation option.
- Identify if there is an Upfront Premium associated with Radian's SplitEdge option.
- Select First Month Premium Collection.
- Click the **Submit** button.



customercare@radian.com 877.723.4261

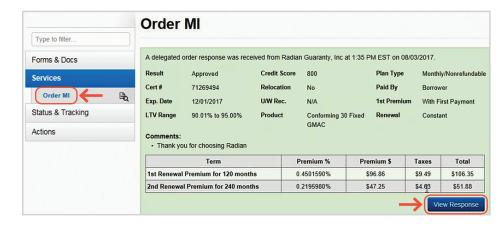


Access Submission Result

Radian will perform an eligibility check and return a commitment for successful submission.

A message will indicate if data issues need to be resolved.


Select the **Order MI** menu option to see the pricing results of your delegated submission.



4

View Commitment & Certificate of Insurance

Select the **View Response** button to view your commitment document.



Support:

Contact Radian at <u>ClientConnectivitySupportInbox@radian.com</u> for assistance with requesting a Rate Quote or placing a MI Order.

customercare@radian.com 877.723.4261

