Mortgage Insurance

Get Radian MI Rate Quotes with OpenClose®

Radian is integrated with OpenClose to provide fast and easy MI rate quotes.

Below is a step-by-step guide to ordering rate quotes through OpenClose.

1

Access the MI Request Form

There are multiple ways to Order MI using OpenClose:

- Select Services from the Loan Action menu.
- From the Edit 1003 screen, select the MI Services icon adjacent to the Loan Amount with MIPFF field.

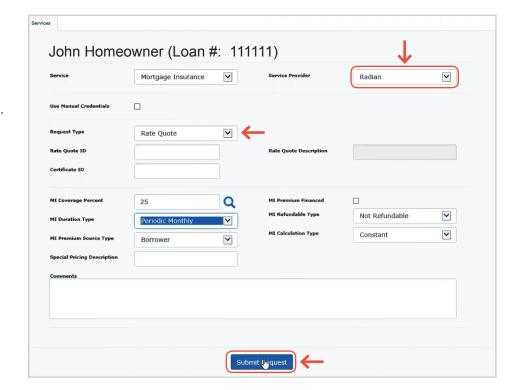


2

Complete the Request Form

- Select Radian as your Service Provider.
- Select Rate Quote as the Request Type.
- The MI fields will default to the most popular selections but can be edited.

Click **Submit** to obtain your quote.



customercare@radian.com 877.723.4261

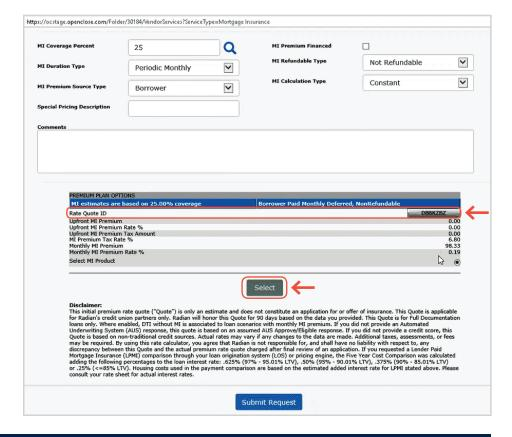


Rate Quote Results

The rate quote will be returned within seconds.

The Quote ID will be displayed along with the rate quote details.

Click **Select** to persist the quote to your loan.




4

Access the PDF

From the rate quote results, click on the button displaying the **Rate Quote ID** to open the PDF.

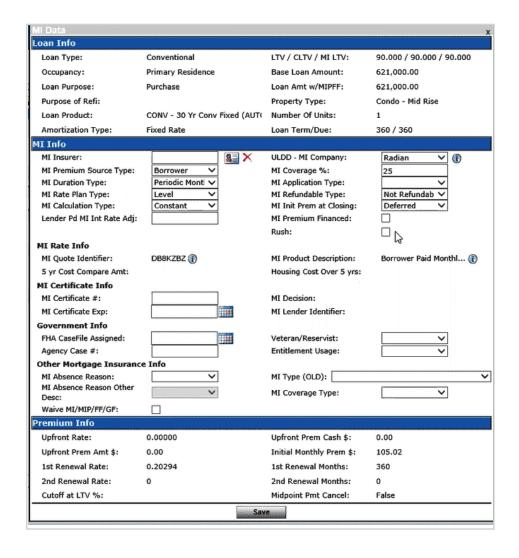
The PDF can also be accessed by clicking the symbol next to the Rate Quote ID on the MI Data screen.





MI Data Summary

MI Data Screen can be accessed by clicking the symbol next to the Loan Amount with MIPFF field.



Technical Support

Assistance can be obtained by contacting OpenClose at support@openclose.com or Radian at ClientConnectivitySupportInbox@radian.com.

customercare@radian.com 877.723.4261

