User Guide


CustoMIze SplitEdge® in Rate Finder

Radian Guaranty has expanded the upfront buydown options on the Customize SplitEdge product to better meet borrower needs. Below is a step-by-step guide to using the new CustoMIze SplitEdge options in Rate Finder.

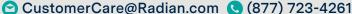
Input Rate Quote Criteria & Submit

The new CustoMIze SplitEdge option is shown by default, along with borrower paid monthly and single premium options.

Input your loan criteria and click Submit.









CustoMize Your Quote

On the results page, click CustoMlze

Customize Your Rate

In the SplitEdge window, enter the Upfront **Dollar Amount or the Monthly Dollar** Amount desired and click Calculate to display below the options available.

Select Your Rate

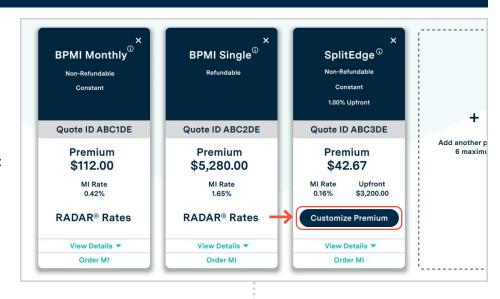
RADAR Rates® customers will have access to expanded upfront premium options.

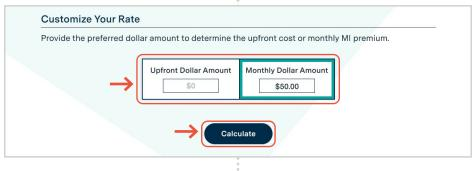
Select the option that fits best and click Submit to apply that option to the quote.

Expanded pricing may not be available in all 50 states. Contact your Radian Account Manager for more information.

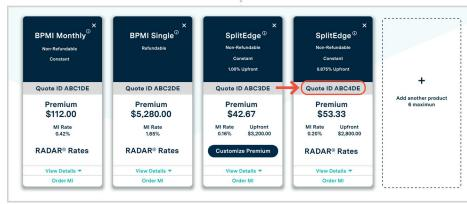
Note

Remember to include the quote ID when submitting for MI to ensure your customized rate is submitted as well!









Radian Support

For any questions or assistance, reach out to your Account Manager, or Radian's Customer Care Team at customercare@radian.com

